

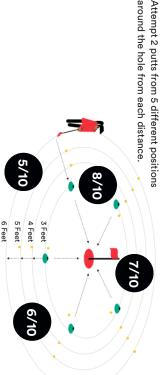


SHORT PUTTS

.....

Junior Name:

- Putting 8 balls into the hole from 3 feet
- Putting 7 balls into the hole from 4 feet
- Putting 6 balls into the hole from 5 feet
- Attempt 2 putts from 5 different positions Putting 5 balls into the hole from 6 feet





- You should attempt the challenge for the next level you are aiming to complete across each skill
- You should have your coach or another junior mark this scorecard
- Use the Challenge Cards to understand the challenge
- · Be supportive of others at all times
- The challenge isn't a test so enjoy your attempt and try your best
- If you complete a challenge you or your coach should mark it as complete on the GLF. Connect App and add a Sticker to your Level 6 Tracker Sheet.
- For every successful attempt a tick is placed in the box for that attempt on the scorecard opposite. If you succesfully completed the challenge a tick is placed in the complete column

6 Feet	5 Feet	4 Feet	3 Feet	
				_
				2
				3
				4
				5
				6
				7
				8
				9
				10
				Total
				Total Complete

DUFACE DEVIEW A VICUAL OF THE CHALLENGE OVERLEAD



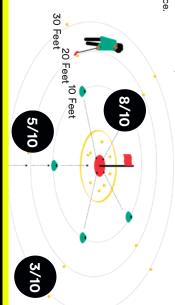


LONG PUTTS

.....

Junior Name:

- Putting 8 balls to within a 6-foot circle from 10 feet
- Putting 5 balls to within a 6-foot circle from 20 feet
- Putting 3 balls to within a 6-foot circle from 30 feet
- from each distance Attempt 2 putts from 5 different positions around the hole



- · You should attempt the challenge for the next level you are aiming to complete across each skill
- · You should have your coach or another junior mark this scorecard
- · Use the Challenge Cards to understand the challenge
- Be supportive of others at all times
- The challenge isn't a test so enjoy your attempt and try your best
- If you complete a challenge you or your coach should mark it as complete on the GLF. Connect App and add a Sticker to your Level 6 Tracker Sheet.
- · For every successful attempt a tick is placed in the box for that attempt on the scorecard opposite. If you succesfully completed the challenge a tick is placed in the complete column

	1	ъ	3	4	5	6	7	8	9	10	Total	Total Complete
10 Feet												
20 Feet												
30 Feet												



MY SCORECARD 🕟

JUNIOR GOLF



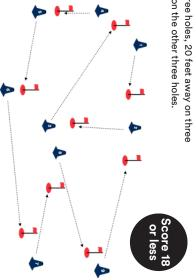
Challenge **Scorecard**

SCORING PUTTS

.....

Junior Name:

- Scoring a total of 18 or less over 9 holes
- holes and 30 feet away on the other three holes. Start 10 feet away on three holes, 20 feet away on three



- You should attempt the challenge for the next level you are aiming to complete across each skill
- You should have your coach or another junior mark this scorecard
- Use the Challenge Cards to understand the challenge
- · Be supportive of others at all times
- The challenge isn't a test so enjoy your attempt and try your best
- If you complete a challenge you or your coach should mark it as complete on the GLF. Connect App and add a Sticker to your Level 6 Tracker Sheet.
- For every hole add your total score in the box for that attempt on the scorecard opposite. If you succesfully completed the challenge a tick is placed in the complete column

Score	
	_
	2
	3 4 5
	4
	5
	6
	7
	8
	9
	Total
	7 8 9 Total Complete





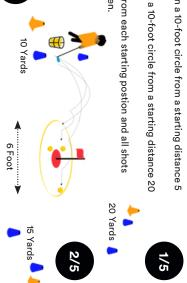


CHIPPING

.....

Junior Name:

- yards from the flag Chipping 5 balls within a 10-foot circle from a starting distance 10
- yards from the flag Chipping 4 balls within a 10-foot circle from a starting distance 5
- yards from the flag Chipping 3 ball within a 10-foot circle from a starting distance 20
- must finish on the green You have 5 attempts from each starting postion and all shots





- You should attempt the challenge for the next level you are aiming to complete across each skill
- You should have your coach or another junior mark this scorecard
- Use the Challenge Cards to understand the challenge
- · Be supportive of others at all times
- The challenge isn't a test so enjoy your attempt and try your best
- If you complete a challenge you or your coach should mark it as complete on the GLF. Connect App and add a Sticker to your Level 6 Tracker Sheet.
- For every successful attempt a tick is placed in the box for that attempt on the scorecard opposite. If you succesfully completed the challenge a tick is placed in the complete column

20 Yards	15 Yards	10 Yards	
			1
			2
			3
			4
			5
			5 Total
			Complet e

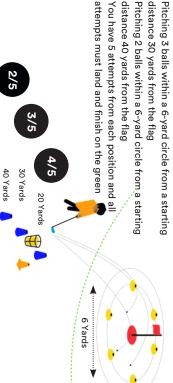




PITCHING

Junior Name:

- distance 20 yards from the flag Pitching 4 balls within a 6-yard circle from a starting
- distance 30 yards from the flag Pitching 3 balls within a 6-yard circle from a starting
- Pitching 2 balls within a 6-yard circle from a starting
- distance 40 yards from the flag You have 5 attempts from each position and







- · You should attempt the challenge for the next level you are aiming to complete across each skill
- · You should have your coach or another junior mark this scorecard
- · Use the Challenge Cards to understand the challenge
- Be supportive of others at all times
- The challenge isn't a test so enjoy your attempt and try your best
- If you complete a challenge you or your coach should mark it as complete on the GLF. Connect App and add a Sticker to your Level 6 Tracker Sheet.
- · For every successful attempt a tick is placed in the box for that attempt on the scorecard opposite. If you succesfully completed the challenge a tick is placed in the complete column

40 Yards	30 Yards	20 Yards	
			<u> </u>
			N
			3
			4
			5
			Total
			Total Complete



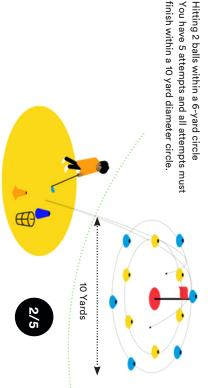


BUNKER PLAY

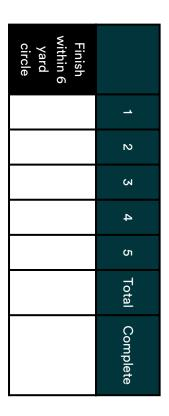
.....

Junior Name:

- Hitting 2 balls within a 6-yard circle
- You have 5 attempts and all attempts must



- · You should attempt the challenge for the next level you are aiming to complete across each skill
- · You should have your coach or another junior mark this scorecard
- · Use the Challenge Cards to understand the challenge
- Be supportive of others at all times
- · The challenge isn't a test so enjoy your attempt and try your best
- If you complete a challenge you or your coach should mark it as complete on the GLF. Connect App and add a Sticker to your Level 6 Tracker Sheet.
- · For every successful attempt a tick is placed in the box for that attempt on the scorecard opposite. If you succesfully completed the challenge a tick is placed in the complete column







CRUSH TT!

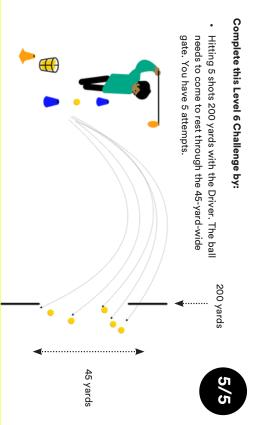


Challenge Scorecard

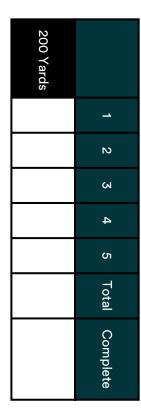
DRIVER

.....

Junior Name:



- · You should attempt the challenge for the next level you are aiming to complete across each skill
- · You should have your coach or another junior mark this scorecard
- · Use the Challenge Cards to understand the challenge
- Be supportive of others at all times
- · The challenge isn't a test so enjoy your attempt and try your best
- If you complete a challenge you or your coach should mark it as complete on the GLF. Connect App and add a Sticker to your Level 6 Tracker Sheet.
- · For every successful attempt a tick is placed in the box for that attempt on the scorecard opposite. If you succesfully completed the challenge a tick is placed in the complete column





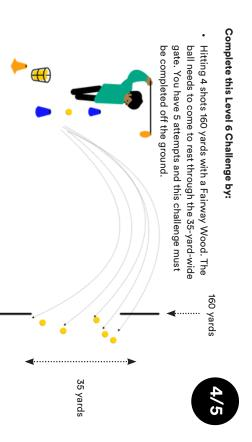




FAIRWAY WOOD

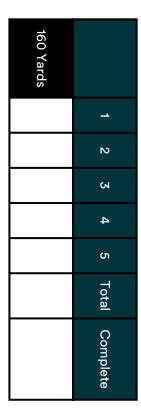
.....

Junior Name:





- You should attempt the challenge for the next level you are aiming to complete across each skill
- You should have your coach or another junior mark this scorecard
- Use the Challenge Cards to understand the challenge
- · Be supportive of others at all times
- The challenge isn't a test so enjoy your attempt and try your best
- If you complete a challenge you or your coach should mark it as complete on the GLF. Connect App and add a Sticker to your Level 6 Tracker Sheet.
- For every successful attempt a tick is placed in the box for that attempt on the scorecard opposite. If you succesfully completed the challenge a tick is placed in the complete column





25 Yards



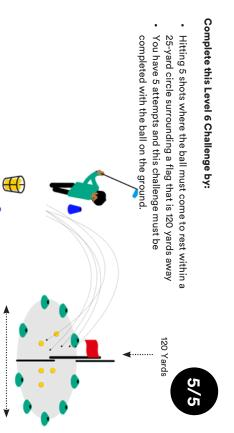


Challenge Scorecard

IRON

.....

Junior Name:





- You should attempt the challenge for the next level you are aiming to complete across each skill
- You should have your coach or another junior mark this scorecard
- Use the Challenge Cards to understand the challenge
- · Be supportive of others at all times
- The challenge isn't a test so enjoy your attempt and try your best
- If you complete a challenge you or your coach should mark it as complete on the GLF. Connect App and add a Sticker to your Level 6 Tracker Sheet.
- For every successful attempt a tick is placed in the box for that attempt on the scorecard opposite. If you succesfully completed the challenge a tick is placed in the complete column

